User Manual

USER MANUAL FOR GENERATION OF CREDIT NOTE FOR REFUNDS

PROCESSED BY CLAIMS AGAINST TAX INVOICES GENERATED BY FOIS

**IMPLEMENTATION IN FOIS/TMS APPLICATION** 

**Disclaimer:** The User Manual is only to be used for general purpose and for reporting in FOIS/TMS

Application and is not authorised by Railway Board. In case of any conflict, or policy issues, the

concerned Rate Circulars along with related instructions issued by Railway Board/ Competent

Authorities from time to time shall take precedence.

Refund of various freight related charges collected from the Customer are being refunded to the

Customer after processing by Claims Department. However, the Credit Note for the refund is not

being generated and shared with GST Server as the process for the generation of Credit Note is not

being designed by the Claims module. Number of requests have been received from various Zonal

Railways to design the functionality for generation of Credit Note for the refunds processed by

Claims Department. All the collections and the corresponding GST Tax Invoices which are generated

in FOIS/TMS Application shall be allowed for generation of Credit Notes. Once the Claim is processed

by the Competent Authority and the corresponding amount has been refunded to the Customer,

the Railway Users shall generate the Credit Note of the same in the system.

Hence, a web-based module has been developed in FOIS/TMS Query Application, to allow the

Railway Users at the Station Level to generate the Credit Note against the refunded amount for

existing tax invoices generated from FOIS/TMS Application.

Railway users shall login with their credentials in FOIS/TMS Queries available on FOIS Website at

the address as below to identify and ensure the collection Tax Invoice before generating the Credit

Note against the same.

**FOIS Network** 

http://10.60.200.54:50014/


**Public Network** 

Page **1** of **7** 

#### www.fois.indianrail.gov.in

The User shall select the Screen for Generation of Credit Note Tax Invoice for Refunds available at

#### FOIS Web Site → Administration → Generate Credit Note – GST Tax Invoice for Refund



The following screen shall be shown to the user:



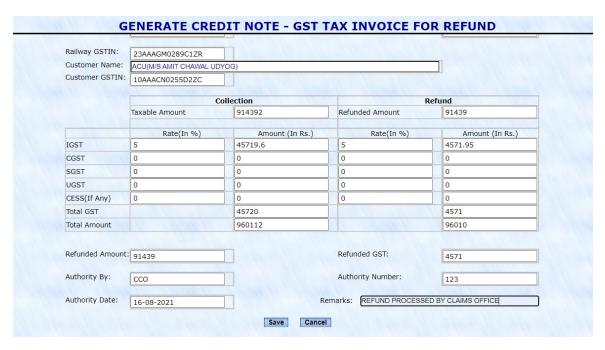
### **Steps**

- Railway User shall provide the Collection Tax Invoice Number and press "Retrieve" button.
- The details of the GST Tax Invoice shall be displayed on the Screen.

 Station, MR/RR Number, MR/RR Date, Railway GSTIN, Customer Code/Name, Customer's GSTIN, Taxable Amount, Rate/Amount of IGST/CGST/SGST/UGST/CESS etc, Total GST and Total Amount collected shall be displayed on the Screen.

	Collection TAX In	Input Details voice Number: 9920011923030		Retrieve	Reset	
TAX Invoice Date:	31-01-2020		Station:			RNG
RR/MR Number:	271000002		RR/MR Date:			31-01-2020
Railway GSTIN:	19AAAGM0289C1ZG					
Customer Name: Customer GSTIN:	ACB(M/S ACB (INDIA) LIMITED)					A second distribution
	22AABCA0043K1ZB					
	Collection		Refund Refunded Amount			ınd
	Taxable Amount	26008	Refunde	a Amount		<u></u>
	Rate(In %)	Amount (In Rs.)	Refunde	Rate(In %)		Amount (In Rs.)
IGST			Rerunde			Amount (In Rs.)
IGST CGST	Rate(In %)	Amount (In Rs.)	Retunde			Amount (In Rs.)
	Rate(In %)	Amount (In Rs.) 1300.4	Rerunde			Amount (In Rs.)
CGST SGST	Rate(In %) 5	Amount (In Rs.) 1300.4	Rerunde			Amount (In Rs.)
CGST	Rate(In %)  5  0	Amount (In Rs.) 1300.4 0	Rerunde			Amount (In Rs.)
CGST SGST UGST	Rate(In %)  5  0  0	Amount (In Rs.)  1300.4  0  0  0	Refunde			Amount (In Rs.)

- In this screen, after due verification, the Railway User shall enter the Refunded Amount that
  has been refunded to the Customer by the Competent Railway Authority through the Claim
  Process.
- System shall automatically calculate the corresponding TAX Components on the Rate as computed on the Collected Tax Invoice and show the Total Refunded Amount and Refunded GST on the Screen.
- Railway User shall specify the Authority details in given input boxes
- Remarks are optional



- Now click "Save" button
- The system will show the successful modification message or the error in case if any

## **Validations & Assumptions**

- Credit Note Tax Invoice for Refund shall be allowed to be generated by the Railway User of the station which has generated the collection GST Tax Invoice.
- System shall not validate the Refund Amount and any other particulars captured by the Railway User at the time of generating the Credit Tax Invoice.
- System shall only calculate the GST Part on the same percentage as is being done on the Collection Tax Invoice.
- Generation of Credit Note for Refund shall be allowed only for Collection Tax Invoices which
  are Approved by the GST Server and No further Modification has been reported in FOIS
  Application against the same.
- A validation check has been imposed that Credit Note can be generated against Collection
   Tax Invoices of the Previous Financial Year before 30<sup>th</sup> September of the current FY.
- Generation of Credit Note for Refund against Collection Tax Invoices of older period (i.e., before the Previous FY) shall not be allowed.

- Credit Note for Refund shall be generated by the Railway Users once the actual Refund
  has been processed by Railways and amount has been refunded to the Customer.
- Credit Note for Refund shall be generated only to update the TAX liabilities and sharing the data with the GST Server. No actual money transfer/refund shall be done through FOIS Application.

Once the details are captured in the Web based module, the Credit Note Tax Invoice shall be provided to CRIS/GST Database for further processing and uploading the details onto the GST Portal. This data shall not be shared with any other application of Railways.

To view the Credit Tax Invoice details, a Query has also been designed in FOIS/TMS Query Application for the Railway Users.

The User shall select the Screen for Generation of Credit Note Tax Invoice for Refunds available at

FOIS Web Site → Miscellaneous → Credit Note – GST Tax Invoice for Refund

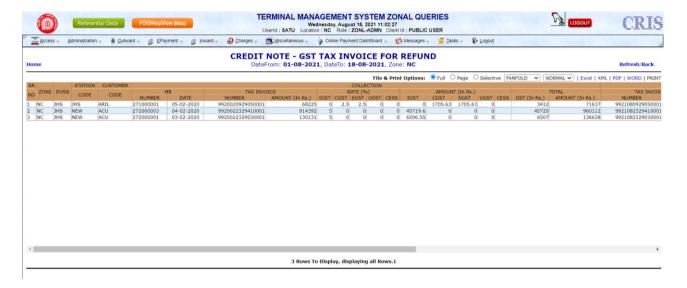


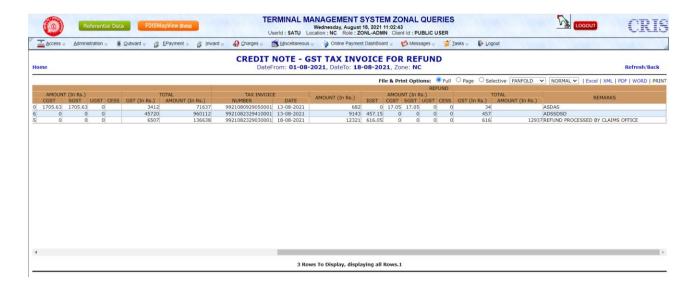
The following screen shall be shown to the user:



# **Steps**

- Railway User shall provide the Location and Period of Refund Detail entry in the System and press "Submit" button.
- The details of the Collection GST Tax Invoice along with the Credit Note for Refund shall be displayed on the Screen.





\*\*\*\*\*\*\*\*\*